

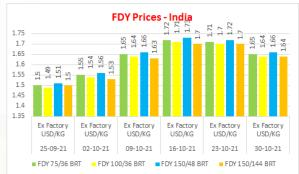








# ColossusMIN



### Hot Melt / Low Melt-30-10-2021

Product	Count	Price INR/ Kg
Polyester	150 D	262
Nylon	180 D	617

### High Tenacity Yarn-30-10-2021

Product	Count	Price INR/ Kg
Polyester	210 D	184
Nylon	210 D	308

Count	Price
Nm 20/2 meta aramid yarn Black	USD 38.30/Kgs
Nm 24/2 meta aramid yarn Black	USD 38.80/Kgs
Nm 30/1 meta aramid yarn Black	USD 39.10/Kgs
Nm 60/1 meta aramid yarn Black	USD 43.80/Kgs

#### \*For natural reduce USD 2.50/Kgs from above prices

	Count	Price
	Nm 30/1 para aramid yarn natural	USD 31.30/Kgs
ı	Nm 30/2 para aramid yarn natural	USD 31.80/Kgs

\*For Black please add USD 2.50/Kgs in above prices. NFPA 2112 passed, FOB

#### VSF - 30-10-2021

Product	Net Ex- factory INR/ Kg
1.2 Dn x 38mm	174/kg if Fiber Lifting for a month is > 50 MT
1.2 Dn x 38mm	177/Kg If Fiber lifting is < 50 MT

Product	Net FOB china USD/ Kg
1.2 Dn x 38 mm	2.02

Product	Price USD
Spandex 20D	12.8
Spandex 40D	10.4
Spandex 70D	9.8
Spandex 840D	8.9
Spandex 1120D	8.9

## Published By Colossustex Pvt. Ltd.

Product	Count	Price INR/ Kg
Polyester	150 D	262
Nylon	180 D	617

Product	Count	Price INR/ Kg
Polyester	210 D	184
Nylon	210 D	308

#### Aramid-30-10-2021

	Count	Price
	Nm 20/2 meta aramid yarn Black	USD 38.30/Kgs
	Nm 24/2 meta aramid yarn Black	USD 38.80/Kgs
	Nm 30/1 meta aramid yarn Black	USD 39.10/Kgs
1	Nm 60/1 meta aramid yarn Black	USD 43.80/Kgs

Product	Net Ex- factory INR/ Kg
1.2 Dn x 38mm	174/kg if Fiber Lifting for a month is > 50 MT
1.2 Dn x 38mm	177/Kg If Fiber lifting is < 50 MT

Product	Net FOB china USD/ Kg
1.2 Dn x 38 mm	2.02

### Date: 30-10-21

### ASF(Acrylic Staple fiber)

Product	Net FOB china USD/ Kg		
1.2 Dn x 38 mm	2.85		

### U.S Futures Daily Cotton Market- 30-10-2021

Contract	Open *	High	Low	Close *	Settle	Change
Dec '21	110.56	114.2	109.5	113.65	113.73	
Mar '22	108	112.2	107.58	111.65	111.83	3.19

### **Cotton Market Price** Cotlook 'A' Index- 119.95 (30.10.2021)

Indian Cotton - as on 30.10.2021

Growth	Grade	Staple Length(MM)	INR / Candy – SPOT(CAI) 2021	INR / Candy – SPOT MARKET PRICE	INR / Candy – SPOT(CAI) 2020
P/H/R-J34	ICS 105	28	63200	63660.4	40200
GUJ – S6	ICS 105	29	64500	64500	40400

### China Cotton Index (CC Index)

Dt: 30-10-2021					
CCindex (3128B):	22301	22			
CCindex (2227B):	21147	17			
CCindex (2129B):	22800	33			

### Cotton yarn prices - India - 30-10-2021

Product	Net Ex- factory INR/ Kg	Net Ex- factory USD/ Kg	Indicator
10/1 OE	195.00	2.60	1
12/1 KW	263.00	3.51	<b>1</b>
30/1 KH	320.00	4.27	<b>1</b>
30/1 CCH	340.00	4.54	1
30/1 CCW	350.00	4.67	1
40/1 CCH	385.00	5.14	1

Yarn prices are expected to remain firm in short term based on good demand in domestic market and higher raw cotton prices.

\*Above prices are based on exports

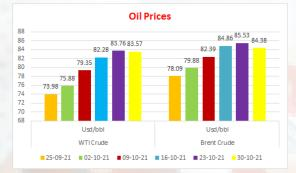
#### 100% PP Non Woven Fabric

Product	GSM	Price INR
Spun bond	25-90	Rs.175/- ex-mill.
SSMMS	25-40	Rs.332/- ex-mill

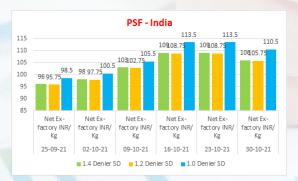


### **EXCHANGE RATES**

Currency	1 USD	INR
US Dollar	1.00	74.92
Euro	86.61	0.86
British Pound	102.52	0.73
Japanese Yen	0.66	113.94
Chinese Yuan Renminbi	11.7	6.41
Brazilian Real	13.29	5.64
Turkish Lira	7.8	9.61
Peruvian Sol	18.83	3.98







#### PSF china

Book doors	Net FOB china USD/ Kg						
Product	25-09-21	02-10-21	09-10-21	16-10-21	23-10-21	30-10-2	
1.4 Denier SD	1	1.05	1.1	1.15	1.15	1.:	











Date: 30-10-21

# ColossusMIND

Published By Colossustex Pvt. Ltd.

# **INTERNATIONAL NEWS**

- US to levy AD on polyester textured yarn from 4
  Asian nations
- Australia's exports to China are jumping despite their trade fight
- China Cotton Index to move down considerably by end of 2021
- UK economy forecast to return to pre-COVID level
  by year-end, grow 6.5% GDP in 2021
- China-Plus-One to push Indian textile exports to \$65 bn by 2026: Study
- Ralph Lauren & Soil Health Institute unveil new US cotton program
- Germany cuts 2021 GDP growth forecast, lifts 2022 estimate, say sources
- Myanmar heading towards economic crisis

# **NATIONAL NEWS**

- Textile sector worries over proposed GST rate hike from 5% to 12%
- Guj frontrunner for India's 1st mega textile park
- Festival season fuels India's return to worldbeating growth
- PPP operators at major ports hail the government's move to shift them to market pricing
- Cotton price touches record high of Rs 8,105 per quintal at Enumamula agriculture market
- Rallis India seeks 'no objection' to hold GM cotton, maize trials
- Anger over delay in compensation for damaged cotton crop: Channi's posters torn up in Bathinda
- Cotton prices soar in Adilabad, Warangal

# PRODUCT PROFILE







# ANTI-MOSQUITO YARN

Mosquito repelling textiles are the ones that have the character of repelling mosquitoes. This feature was developed as a need in sense of protection from the mosquitoes in the areas which are habitats of the mosquitoes.

To impart this feature, the textile material is given an antimosquito finish with an agent. This agent is capable of used on textiles without spoiling being their characteristics and has good washing fastness.

Cotton fabric with the following specification was scoured and bleached prior to the application of finish.

Fabric Count: 80 x 80

Yarn Count: 60s Combed X 60s Combed

**GSM**: 180

Type of weave: Plain

Chemicals Used: N-N Diethyl Benz amide

Dyeing process: The sheath portion can be dyed when the textiles are covered with any yarn such as polyester, viscose etc.





Textiles treated with mosquito repellent is a revolutionary innovation to protect human from the bites of mosquitoborne diseases such as Dengue, malaria & many others. This peculiarity was produced as needed in the feeling of assurance from mosquitoes in the regions which are territories of the mosquitoes and inclined to disease. To impart this feature, the textiles are given a treatment of mosquito repellent agent capable of being utilized and without ruining their characteristics. The utilization of anti-agents to dress & different fabrics is best contrasted with skin application in light of the fact that it lessens the probability of unfavorably susceptible responses.



